
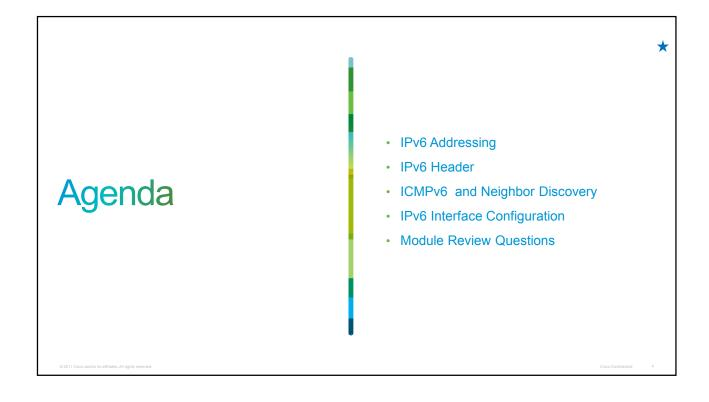
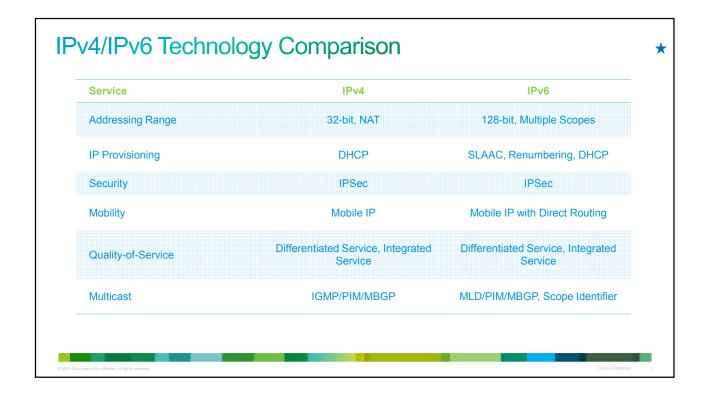
### Change Log (Hidden Slide)

problems.       problems.         Jun-2011       Jeff Apcar       Sourced from Original Technical Introduction - individual sections broken out into separate presentations covering Routing Protocols., DHCP etcRenamed to Technical Overview to distinguish it from the original "full" version. Added slide on why 128 bits was chosen for address size         Jun-2011       Jeff Apcar       Internal draft         Jun-2011       Jeff Apcar       Added technical review questions. Removed DNS and DHCP sections to different Module         Jul-2011       Stephan Millet       Peer Review prior to printing         Jul-2011       Jeff Apcar       Updated agenda to reflect contents         Jul-2011       Jeff Apcar       Updated Interface ID slide with "EUI-64 Format" Added Flags to table in Multicast Address slide	lelease	Date	Owner	Changes
Protocols., DHCP etcRenamed to Technical Overview to distinguish it from the original "full" version. Added slide on why 128 bits was chosen for address size         Jun-2011       Jeff Apcar         Internal draft         Jun-2011       Jeff Apcar         Added technical review questions. Removed DNS and DHCP sections to different Module         Jul-2011       Stephan Millet         Peer Review prior to printing         Jul-2011       Jeff Apcar         Updated agenda to reflect contents         Jul-2011       Jeff Apcar         Updated Interface ID slide with "EUI-64 Format" Added Flags to table in Multicast Address slide	2.7	30-May-2011	Jeff Apcar	
Jun-2011       Jeff Apcar       Added technical review questions. Removed DNS and DHCP sections to different Module         Jul-2011       Stephan Millet       Peer Review prior to printing         Jul-2011       Jeff Apcar       Updated agenda to reflect contents         Jul-2011       Jeff Apcar       Updated Interface ID slide with "EUI-64 Format" Added Flags to table in Multicast Address slide	3.0	06-Jun-2011	Jeff Apcar	Protocols., DHCP etcRenamed to Technical Overview to distinguish it from the original "full" version.
Jul-2011     Stephan Millet     Peer Review prior to printing       Jul-2011     Jeff Apcar     Updated agenda to reflect contents       Jul-2011     Jeff Apcar     Updated Interface ID slide with "EUI-64 Format" Added Flags to table in Multicast Address slide	3.1	29-Jun-2011	Jeff Apcar	Internal draft
Jul-2011     Jeff Apcar     Updated agenda to reflect contents       Jul-2011     Jeff Apcar     Updated Interface ID slide with "EUI-64 Format" Added Flags to table in Multicast Address slide	3.2	29-Jun-2011	Jeff Apcar	Added technical review questions. Removed DNS and DHCP sections to different Module
Jul-2011 Jeff Apcar Updated Interface ID slide with "EUI-64 Format" Added Flags to table in Multicast Address slide	3.3	08-Jul-2011	Stephan Millet	Peer Review prior to printing
Added Flags to table in Multicast Address slide	3.4	15-Jul-2011	Jeff Apcar	Updated agenda to reflect contents
Jul-2011 Jeff Apcar Errors corrected from review by Claud Nelson Mendonca	3.5	18-Jul-2011	Jeff Apcar	
	3.6	29-Jul-2011	Jeff Apcar	Errors corrected from review by Claud Nelson Mendonca
			·	Added Flags to table in Multicast Address slide

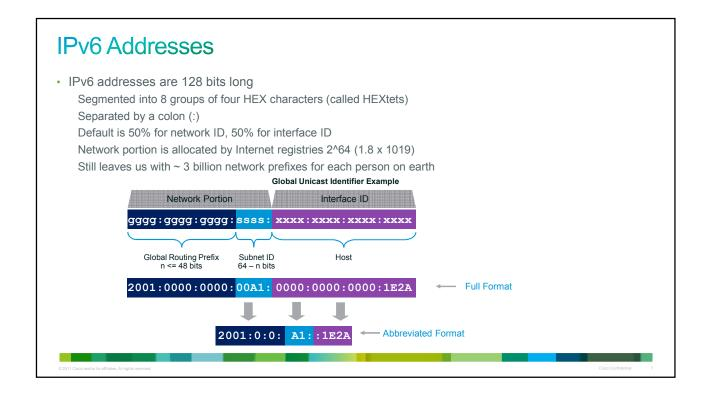


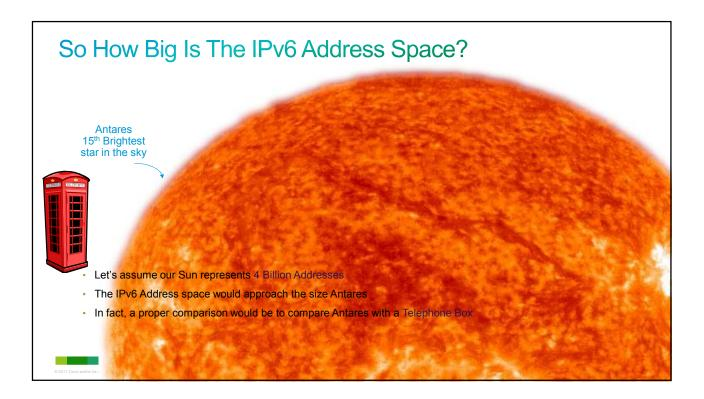
### Occurrence of the provided of the pro








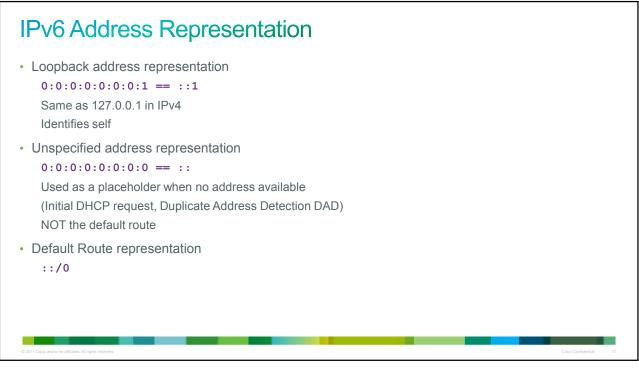


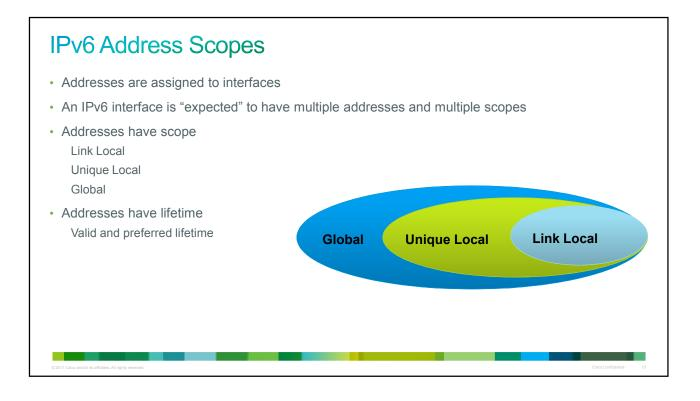



### <section-header><section-header><section-header><section-header><text><text><text><text><text>

# Description of the state sensitive Sensitive the state sensitive Sensitive the state sensitive Sensitive the state sensitive Sensitive the state sensitive the st



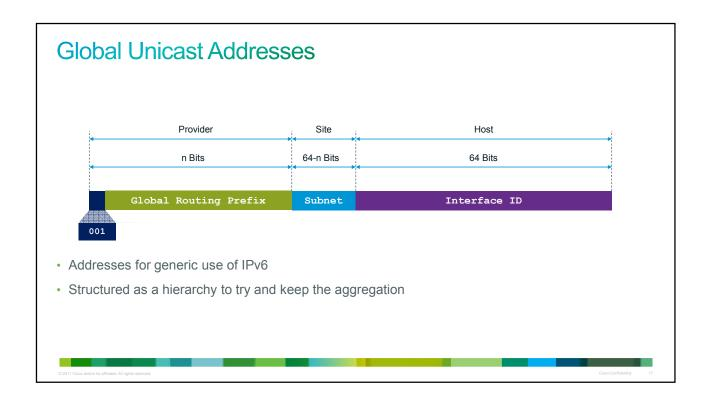


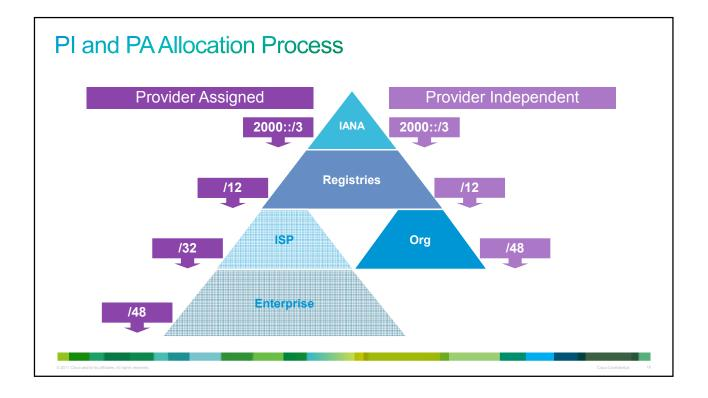


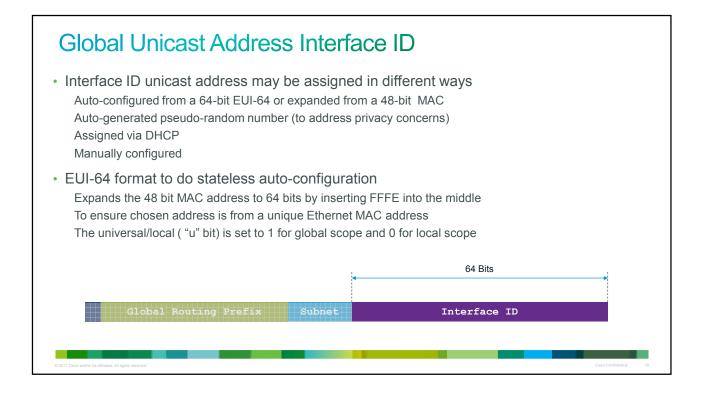


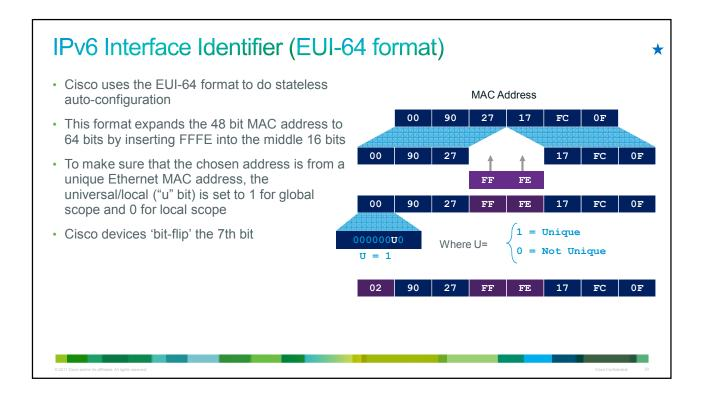
Туре	Binary	Hex
Global Unicast Address	001	2 or 3
Link Local Unicast Address	1111 1110 10	FE80::/10
Unique Local Unicast Address	1111 1100 1111 1101	FC00::/7 FC00::/8(registry) FD00::/8 (no registry)
Multicast Address	1111 1111	FF00::/16
Solicited Node Multicast		FF02::1:FF00/104

Address Type	Requirement	Comment
-ink Local	Required	Required on all interfaces
Jnique Local	Optional	Valid only within an Administrative Domain
Global Unicast	Optional	Globally routed prefix
Auto-Config 6to4	Optional	Used for 2002:: 6to4 tunnelling
Solicited Node Multicast	Required	Neighbour Discovery and Duplicate Detection (DAD)
All Nodes Multicast	Required	For ICMPv6 messages

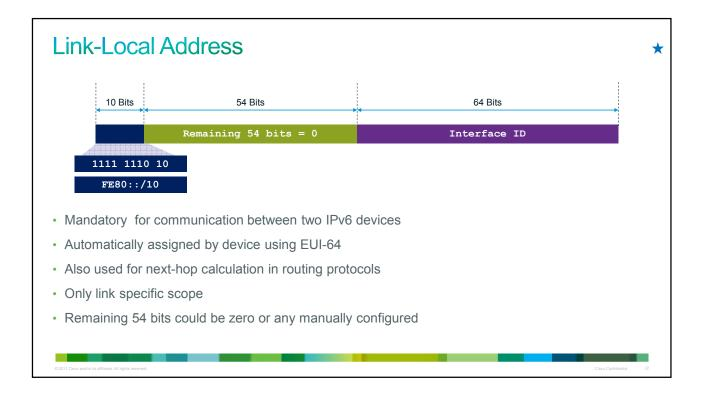


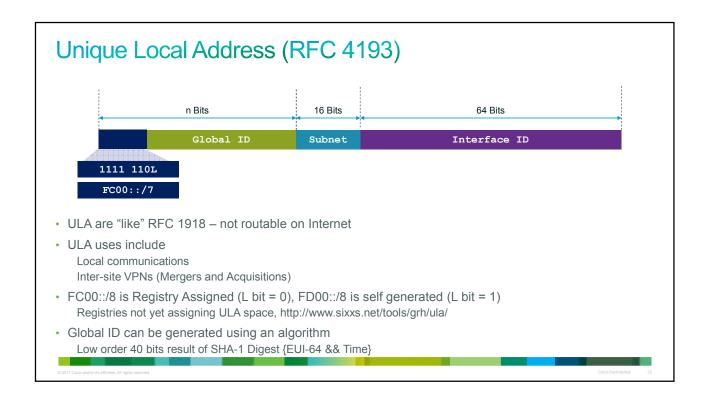


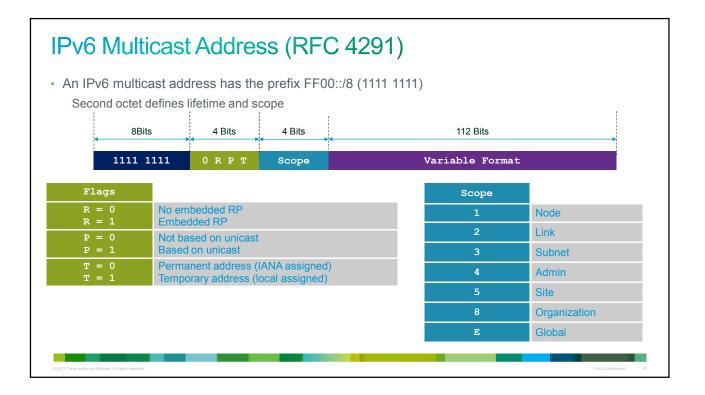


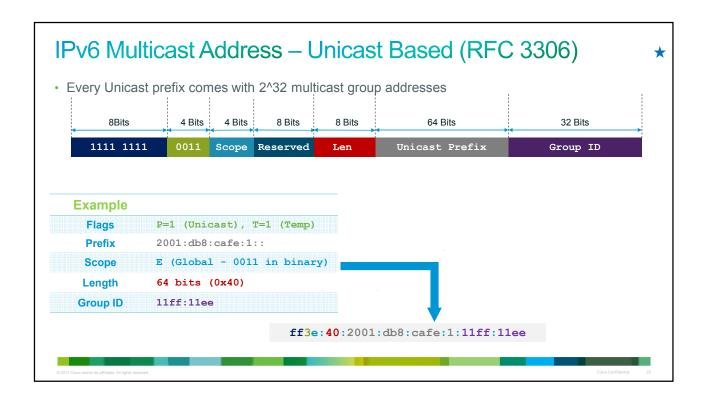



IPv6 over Eth	ernet		
<ul> <li>IPv6 uses Ethernet</li> </ul>	Protocol ID (0x86	6DD)	
Dest MAC	Source MAC	0x86DD	IPv6 Header and Payload
IPv4 uses Ethernet	Protocol ID (0x08	300)	
Dest MAC	Source MAC	0x0800	IPv4 Header and Payload
© 2011 Cisco and/or its affiliates. All rights reserved.			Case Certification 21

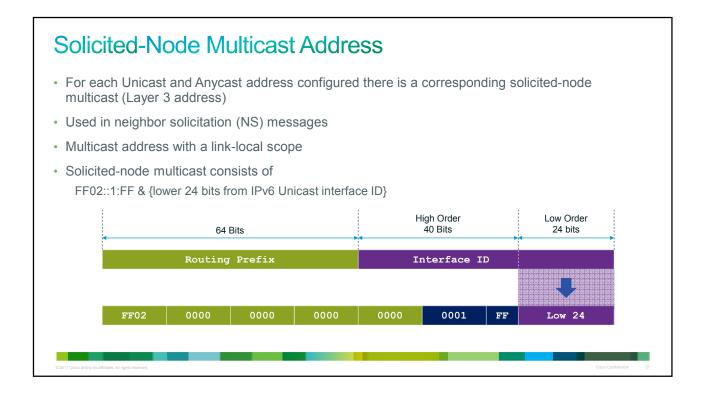


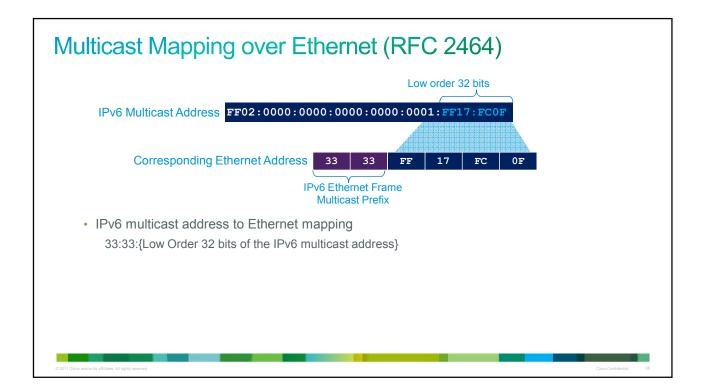


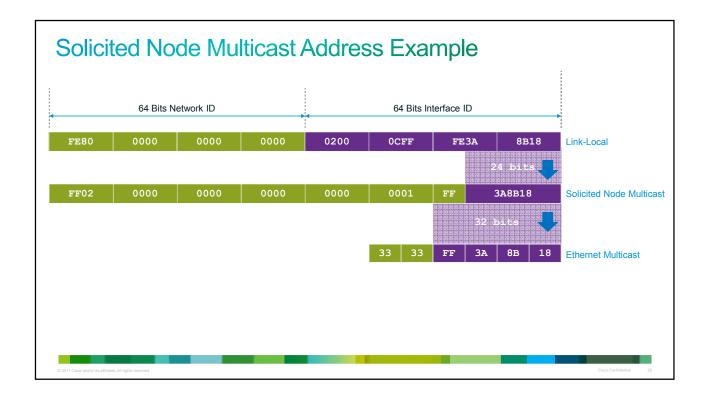


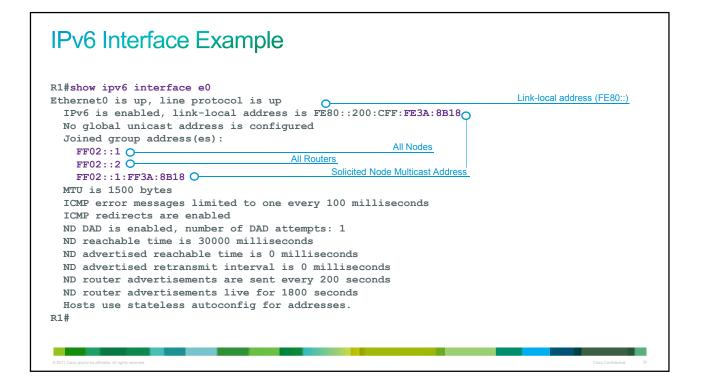


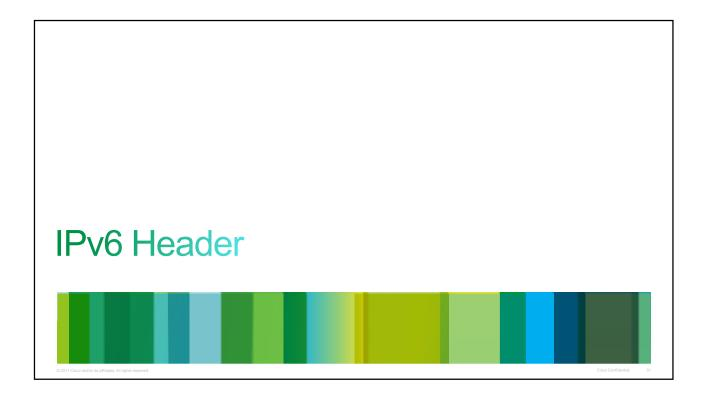


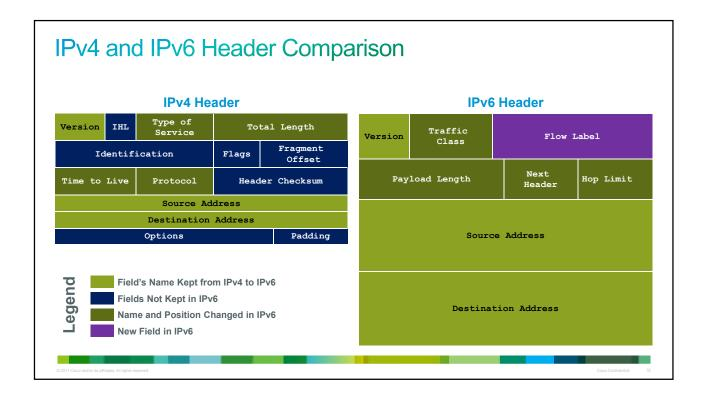













V Class Flow Len 6 Hop Destination	V Class Flow Len 43 Hop Destination	V Class Flow Len 43 Hop Destination
Source	Source -	Source -
Upper Layer TCP Header	- 17 Routing Header	60 Routing Header
Payload	Upper Layer UDP Header	6 Destination Options
	Payload	Upper Layer TCP Header
		Payload
Extension Headers Are Dais	sy Chained	

	s must be in the following sequence	
Order	Header Type	Header Code
	Basic IPv6 Header	-
	Hop-by-Hop Options	0
	Dest Options (with Routing options)	60
	Routing Header	43
	Fragment Header	44
	Authentication Header	51
	ESP Header	50
	Destination Options	60
	Mobility Header	135
	No Next Header	59
pper Layer	TCP	6
pper Layer	UDP	17
pper Layer	ICMPv6	58



### Fragmentation in IPv6

- The original large packet consists of two parts
- Unfragmentable part

IPv6 header plus any headers that must be processed by the nodes en-route

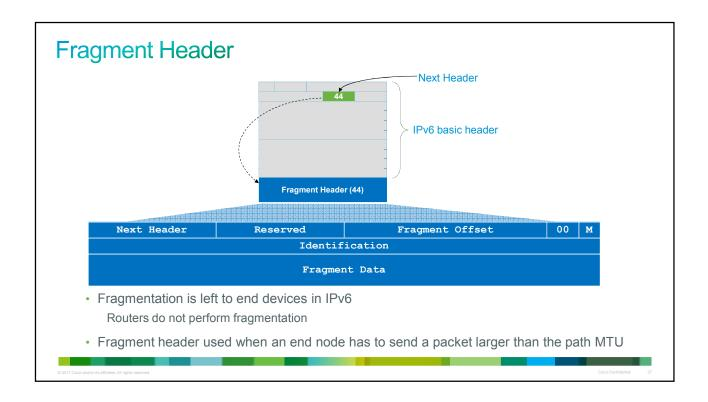
Unfragmentable part is repeated with fragments appended to it following the "fragment header"

Fragmentable part

The headers that need to be processed only by the destination node = the end-to-end headers + upper layer header and data

Fragmentable part is divided into pieces with length multiple of 8 octets

- RFC 2460 Section 4.5 defines the fragmentation header
- Minimum MTU for IPv6 is 1280 bytes
   All links MUST support it



No., Time	Source	Destination	Protocol Info				
1 0.000000	12.0.000	Descharton and		nxt-1099v6 (0x3a) off-0 10+	COLUMN DESIGN		
2.0.000000		c 2001:470-c818			0.5077		Second Fragme
3 0.104000		: 2607:1128:42:					
4 1.004000		c 2001:470:c818		nxt-ICMPv6 (0x3a) off-0 id-	0x98)		
5 1.004000	2607:1128:42:9	c 2001:470:c818			1000		
6 1.100000	2001:470:0:70:	: 2607:1128:42:	CMPv6 Too big			MTU too big	> 1280 (May generate ICN)
and the second second	ala Maria an	10.00	El Street State Varance	ereen andereen andereen	Chever and the		
Frame 1 (1510 by	tes on wire, 151	0 bytes capture	1				
				c5:ae:cf (88:15:17:c5:ae:cf	F		
		tere for the second second					
Internet Protoco	1 Version 6						
Internet Protoco	rsion: 6	- 10					
▶ 8118 = Ve 0000 0000	rsion: 6		fic class: 0x00000000				
8118 = Ve 0000 0000	ersion: 6 						
0110 = Ve 0000 0000 Payload length	ersion: 6 8000 0000 0000 0 1: 1456	8888 8888 = Fla					
0110 = Ve 0000 0000 Payload length	ersion: 6 	8888 8888 = Fla					
0110 = Ve 0000 0000  Payload length	ersion: 6 8000 0000 0000 0 1: 1456	8888 8888 = Fla					
B118 = Ve 0000 0000 Payload length Next header: I Hop limit: 64	ersion: 6 8000 0000 0000 0 1: 1456	8888 8888 = Fla 2c)	label: 0x00000000				
<ul> <li>0110 = Ve</li> <li>0000 0000</li> <li>Payload length</li> <li>Next header: 1</li> <li>Hop limit: 64</li> <li>Source: 2607:1</li> </ul>	rsion: 6 8000 8000 8000 1: 1456 Pv6 fragment (8x 128:42:9d::2 (26	8888 8888 = Fla 2c) 87:f128:42:9d::	Label: 8x888888888				
B118 = ve 0000 0000 Payload length Next header: I Hop limit: 64 Source: 2687:1 Destination: 2	rsion: 6 8000 0000 0000 1: 1456 Pv6 fragment (8x 128:42:9d::2 (26 801:470:c818:1:2	8888 8888 = Fla 2c) 87:f128:42:9d::	label: 0x00000000				
B118 = Ve 0000 0000 Payload length Next header: I Hop limit: 64 Source: 2687:f Destination: 2 * Fragmentation	rsion: 6 8088 0086 0086 1: 1456 Pv6 fragment (8x 128:42:9d::2 (26 8081:478:c810:1:2 Header	8888 8888 = Fla 2c) 87:f128:42:9d::	Label: 8x888888888				
B118 = Ve 0000 0000 Payload length Next header: I Hop limit: 64 Source: 2687:1 Destination: 2 " Fragmentation Next header:	rsion: 6 8000 0000 0000 0 : 1456 Pv6 fragment (8x 128:42:9d::2 (26 801:470:c010:1:2 Header ICMPv6 (0x3a)	8000 8000 = Fla 2c) 87:f128:42:9d:: 50:43ff:fe01:df	Label: 8x888888888			First fr	agment offset starts at byte
B118 = Ve 0000 0000 Payload length Next header: I Hop limit: 64 Source: 2687:f Destination: 2 Fragmentation Next header: B000 0000 B000 B000	rsion: 6 8000 0000 0000 0000 :: 1456 Pv6 fragment (8x 128:42:9d::2 (26 001:470:c810:1:2 Header ICMPv6 (0x3a) 80 0 = 0(fset	8088 8088 = Fla 2c) 87:f128:42:9d:: 50:43ff:fe01:df	Label: 8x888888888			First fr	
<pre>&gt; 0110 = Ve  0000 0000 Payload length Next header: I Hop limit: 64 Source: 2607:1 Destination: 2 * Fragmentation Next header: BOOD UPUM BE</pre>	rsion: 6 8080 8080 8080 8080 1: 1456 Pv6 fragment (8x. 128:42:9d::2 (26 8081:470:c810:1:2 Header ICMPv6 (0x3a) 80 8 = 0ffset 1 = More F	8088 8088 = Fla 2c) 87:f128:42:9d:: 50:43ff:fe01:df	Label: 8x888888888			First fr	agment offset starts at byte More fragments fl
B118 = Ve 0000 0000 Payload length Next header: I Hop limit: 64 Source: 2667:1 Destination: 2 * Fragmentation Next header: B000 0000 00 Identificati	rsion: 6 	8088 8088 = Fla 2c) 87:f128:42:9d:: 50:43ff:fe01:df	Label: 8x888888888			First fr	
B118 = Ve 0000 0000 Payload length Next header: I Hop limit: 64 Source: 2667:1 Destination: 2 * Fragmentation Next header: B000 0000 00 Identificati	rsion: 6 8000 0000 0000 0000 1: 1456 Pv6 fragment (8x 128:42:9d::2 (26 001:470:c010:1:2) Header ICMPv6 (0x3a) 80 0 = Dffset 1 = More n: 8x00000097 v6 in frame; 2	8088 8088 = Fla 2c) 87:f128:42:9d:: 50:43ff:fe01:df	Label: 8x888888888			First fr	

11111	Time	Source	Destination	Protocol	Info		
	1 0.000000	2607:1128:42:9	2001:470:0818	IPv6	IPv6 fragment (nxt=ICMPv6 (0x3a) off=0 id=0x97		Occurred Free
	2 0.000000	2607:1128:42:9	2001-470:c818		Echo request		Second Fran
	3 0.104000		: 2607:1128:42:	Caracteria and	Too big		
	4 1.004000		c 2001:470:c818		IPv6 fragment (nxt=ICMPv6 (0x3a) off=0 id=0x98		
	5 1.004000		2001:470:0818 2607:1128:42:		Echo request Too big		
	0 1.100000	2001.470.0.70	2007-1120-42-	TCHEVO	100.010		
. Erne	- 3 1333 but	an an idea 1999 b				1	
	a state of the second second second	es on wire, 222 b	And the second second since the property		and the second second second second second		
		Construction of the second second second	2D [88:16:3e:3	a:07:20),	Dst: IntelCor_c5:ae:cf (00:15:17:c5:ae:cf)		
<ul> <li>Inte</li> </ul>	rnet Protoco						
oo antonin		A. A. P. A. P. A. P. A.					
P 81	18 = Ve	rsion: 6					
P 81	18 = Ve	rsion: 6	<del>-</del> Tra	ffic clas	55: 0x00000000		
P 81	18 = Ve	rsion: ő					
P 81	18 = Ve	rsion: 6 0000 0000 0000 0					
₽ 81  Pa	18 = Ve 0000 0000	rsion: 6 0000 0000 0000 0 : 168	1888 8888 = Fla				
P 81  Pa Ne	18 = Ve 0000 0000 	rsion: 6 0000 0000 0000 0	1888 8888 = Fla				
P 81  Pa Ne	18 = Ve 0000 0000	rsion: 6 0000 0000 0000 0 : 168	1888 8888 = Fla				
P 81  Pa Ne Ho	18 = Ve 0000 0000 wyload length ext header: I up limit: 64	rsion: 6 0000 0000 0000 0 : 168	1888 8888 = Flo ?c]	wlabel: 8			
P 81  Pa Ne Ho So	18 = Ve 0000 0000  wyload length ext header: I op limit: 64 wurce: 2687:f	rsion: 6 8008 8008 8008 8 : 168 Pv6 fragment (8x2 128:42:9d::2 (268	1888 8888 = Fla ?c) 17:f128:42:9d:::	wlabel: 8 2)			
P 81  Pa Ne Ho So De	18 = Ve 0000 0000  wyload length ext header: I op limit: 64 wurce: 2687:f	rsion: 6 8008 8008 8008 6 : 168 Pv6 fragment (8x2 128:42:9d::2 (268 801:478:c818:1:25	1888 8888 = Fla ?c) 17:f128:42:9d:::	wlabel: 8 2)	3x8000000		Original next header of the navio
₽ 81  Pa Ne Ho So De ¥ Fr	<pre>18 = Ve  0000 0000 wyload length ext header: I up limit: 64 ource: 2607:f estination: 2 agmentation</pre>	rsion: 6 8008 8008 8008 6 : 168 Pv6 fragment (8x2 128:42:9d::2 (268 801:478:c818:1:25	1888 8888 = Fla ?c) 17:f128:42:9d:::	wlabel: 8 2)	3x8000000		Original next header of the paylor
₽ 81  Pa Ne Ho So De ¥ Fr	<pre>18 = Ve  0000 0000 wyload length ext header: I up limit: 64 hurce: 2687:f estination: 2 ragmentation Wext header:</pre>	rsion: 6 8888 8888 8888 8 : 168 Pv6 fragment (8x2 128:42:9d::2 (268 8001:470:c818:125 Meader ICMPv6 (8x3a	1888 8888 = Flo 10] 17:f128:42:9d::: 18:43ff:fe01:df	wlabel: 8 2) d2 (2001;	3x8000000	Second frage	Original next header of the paylo: ment offset starts at 181*8 bytes = 14
₽ 81  Pa Ne Ho So De ¥ Fr	<pre>18 = Ve  0000 0000  wyload length ext header: I up limit: 64 huurce: 2607:f sstination: 2 agmentation Next header: 8000 0101 10</pre>	rsion: 6 8888 8888 8888 8888 8 : 168 Pv6 fragment (8x2 128:42:94:2 (266 801:470:c818:1:25 Header ICMPv6 (8x3a) 18 1 = Offset:	1888 8888 = Flo :c] 17:f128:42:9d::: 18:43ff:fe01:df	wlabel: 8 2) d2 (2001;	3x8000000	Second frage	ment offset starts at 181*8 bytes = 14
₽ 81  Pa Ne Ho So De ¥ Fr	18 = Ve 0000 0000  wyload length ext header: I up limit: 64 hource: 2687; f estination: 2 agmentation Next header: 8080 8101 18	rsion: 6 8888 8888 8888 8888 8 : 168 Pv6 fragment (8x2 128:42:9d::2 (268 801:478:c018:1:25 Header ICMPv6 (8x3a) IE 1 = 0ffset: 	1888 8888 = Flo :c] 17:f128:42:9d::: 18:43ff:fe01:df	wlabel: 8 2) d2 (2001;	3x8000000	Second fragm	ment offset starts at 181*8 bytes = 14 This is the last fragme
₽ 81  Pa Ne Ho So De ¥ Fr	<pre>18 = Ve  0000 0000 wyload length wxt header: I pp limit: 64 uurce: 2607:f istination: 2 agmentation Next header: 0000 0161 10 Identificati</pre>	rsion: 6 8088 8088 8088 8 168 Pv6 fragment (8x2 128:42:9d::2 (266 001:478:c018:1:25 Header ICMPv6 (0x3a IS 1 = Offset: 	1888 8888 = Flor 10: 17:f128:42:9d::: 18:43ff:fe01:dfr 181 (8x88b5) agment: No	wlabel: 8 2) d2 (2801;	3x8000000	Second fragr	ment offset starts at 181*8 bytes = 14
₽ 81  Pa Ne Ho So De ¥ Fr	<pre>18 = Ve  0000 0000 wyload length ext header: I p limit: 64 uurce: 2607:f estination: 2 agmentation Next header: 0000 0101 10 Identificati PV6 Fragment</pre>	rsion: 6 8888 8888 8888 8888 8 : 168 Pv6 fragment (8x2 128:42:9d::2 (268 801:478:c018:1:25 Header ICMPv6 (8x3a) IE 1 = 0ffset: 	1888 8888 = Flow 101 102 103 103 103 103 103 103 103 103	wlabel: 8 2) d2 (2801;	3x8000000	Second fragr	ment offset starts at 181*8 bytes = 14 This is the last fragme

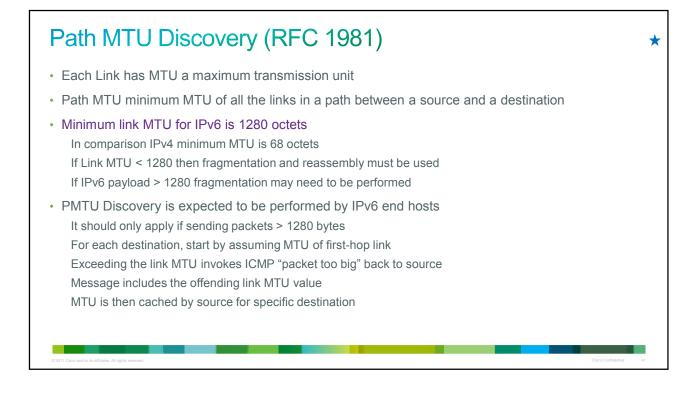
### Fragment Header Summary

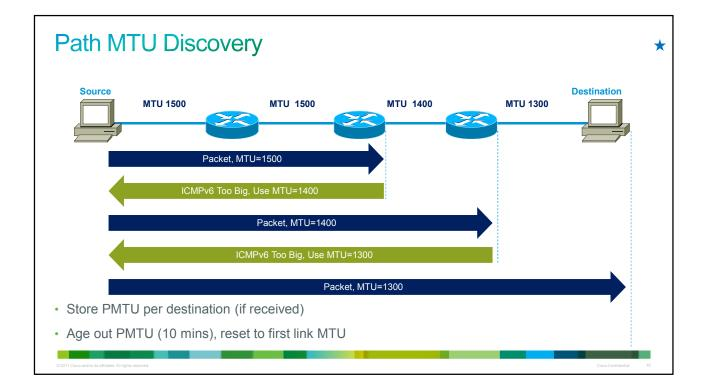
- 32-bit ID field (similar to IPv4)
- Next Header is the original value of the next protocol, before fragmentation
- Fragment Offset (13 bits)

Represented in 8-octet units of the data following this header relative to the start of fragmentable part of the packet

First fragment offset will always be zero

• M = "more fragments" flag



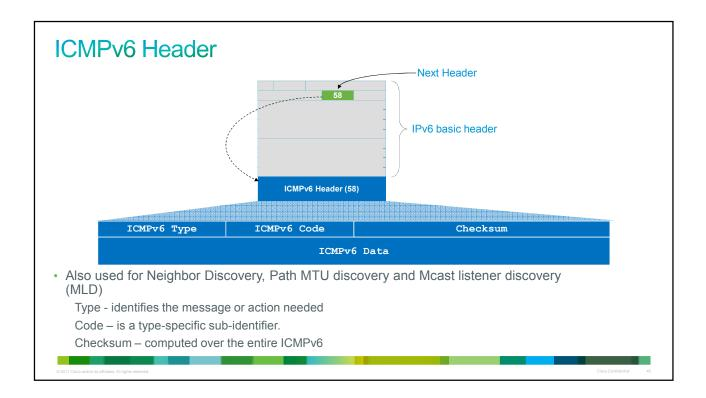




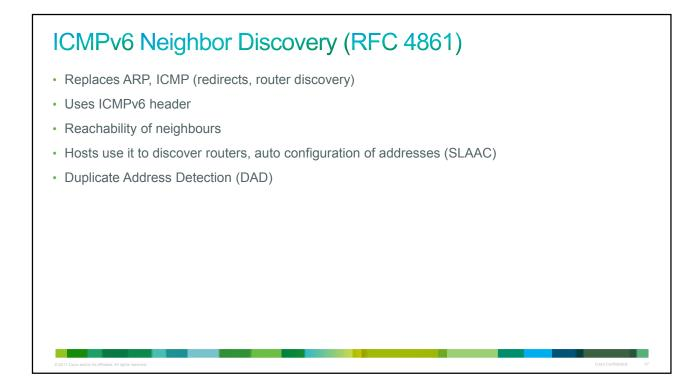
### ICMPv6 (RFC 2463)

- Internet Control Message Protocol version 6
- Combines several IPv4 functions ICMPv4, IGMP and ARP
- Message types are similar to ICMPv4

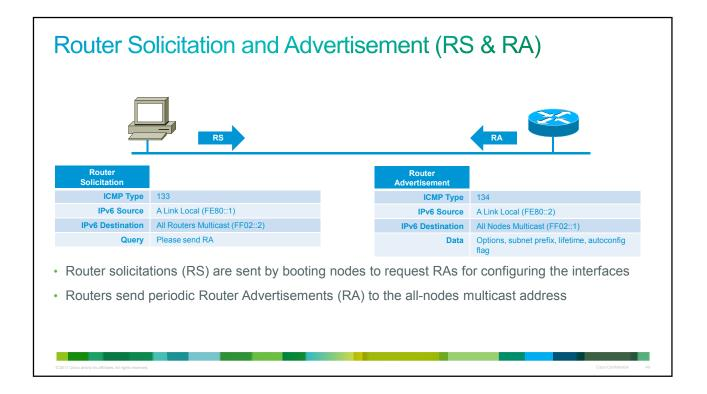
   Destination unreachable (type 1)
   Packet too big (type 2)
   Time exceeded (type 3)
   Parameter problem (type 4)
   Echo request/reply (type 128 and 129)



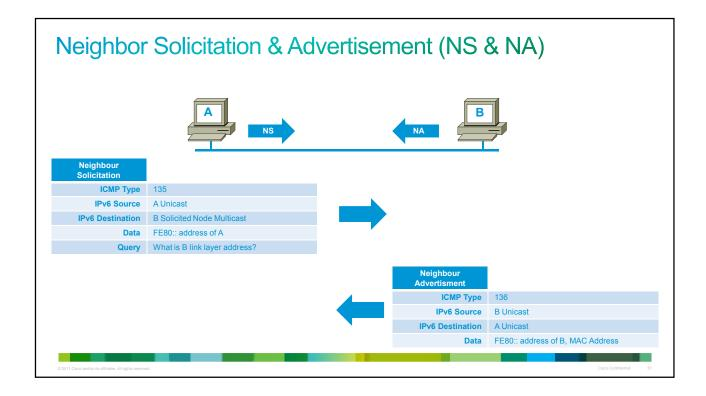
ND upon ICMDV6 monor				
ND uses ICMPv6 messag	jes			
Originated from node on lin	nk local with a hop limit of 255			
Receivers checks hop limi	t is still 255 (has not passed a router)			
options Five neighbor discovery r	ICMPv6 header, neighbor discover nessages			,
Magazara	Durnaga	ICMD Code	Condor	Townst
Message	Purpose	ICMP Code	Sender	Target
	Purpose Prompt routers to send RA	ICMP Code 133	Sender Nodes	Target All routers
Router Solicitation (RS)	•			
Router Solicitation (RS) Router Advertisement (RA)	Prompt routers to send RA Advertise default router, prefixes	133	Nodes	All routers Sender of RS
Message Router Solicitation (RS) Router Advertisement (RA) Neighbor Solicitation (NS) Neighbor Advertisement (NA)	Prompt routers to send RA Advertise default router, prefixes Operational parameters	133 134	Nodes Routers	All routers Sender of RS All routers Solicited Node




Function	IPv4	IPv6
Address Assignment	DHCPv4	DHCPv6, SLAAC Reconfiguration
Address Resolution	ARP RARP	ICMPv6 NS, NA Not Used
Router Discovery	ICMP Router Discovery	ICMPv6 RS, RA
Name Resolution	DNS	DNS

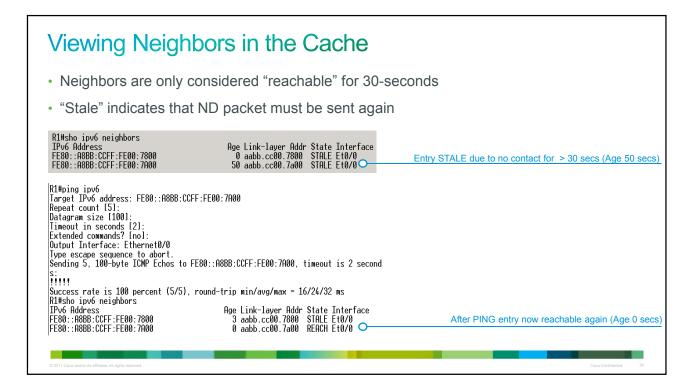


NS Function	Source	Destination	
Address resolution	Unicast	Solicited Node Multicast	
Node reachability	Unicast	Unicast	
Duplicate Address Detection	::0	Solicited Node Multicast	
ighbor Advertisement (NA esponse to neighbor solicita			ange.



## Second Second





### Neighbour Unreachability Detection

- Neighbor is declared reachable if The connection is making forward progress Previously sent data is known to have been delivered correctly Source receives an NA in response to NS
- · If neighbour status unknown then send NS
- Defined in RFC 4861 Section 7.3

### Neighbor Cache Entry States

### INCOMPLETE

Address resolution is in progress and the link-layer address of the neighbor has not yet been determined

REACHABLE

The neighbor is known to have been reachable recently (within tens of seconds ago)

STALE

The neighbor is no longer known to be reachable but until traffic is sent to the neighbor, no attempt should be made to verify its reachability

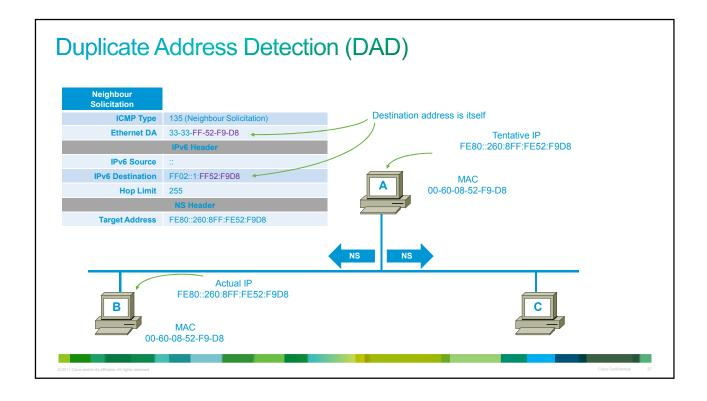
• DELAY

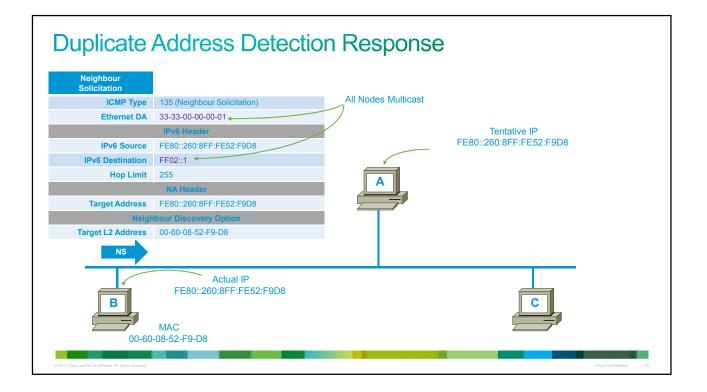
Delay sending probes for a short while in order to give upper layer protocols a chance to provide reachability confirmation

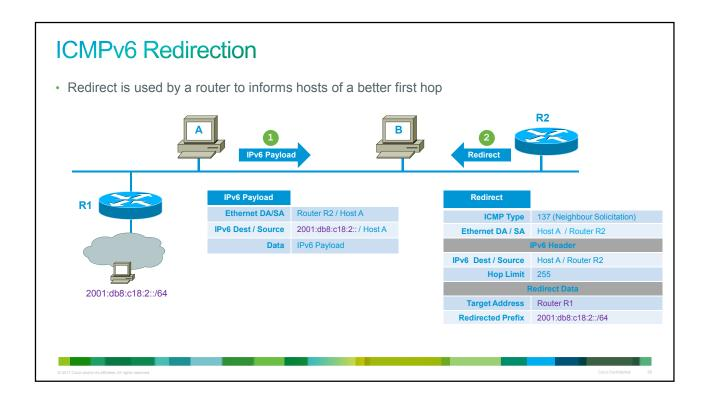
PROBE

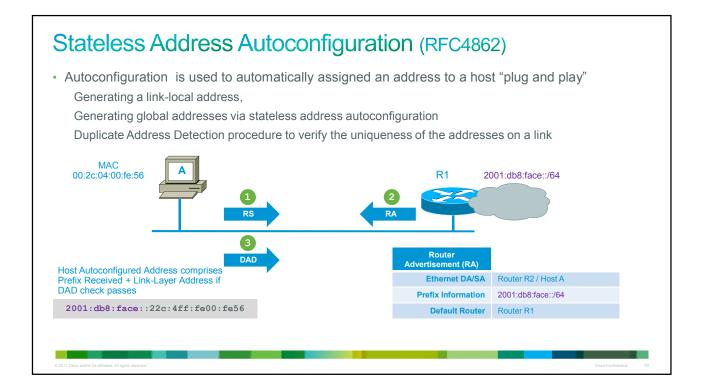
The neighbor is no longer known to be reachable, and unicast Neighbor Solicitation probes are being sent to verify reachability

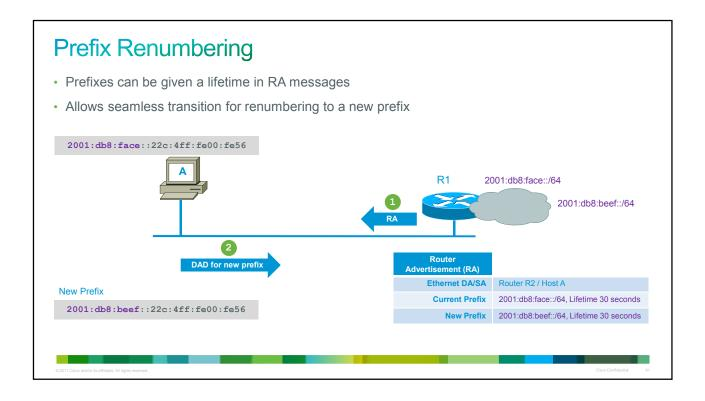
 $\star$ 

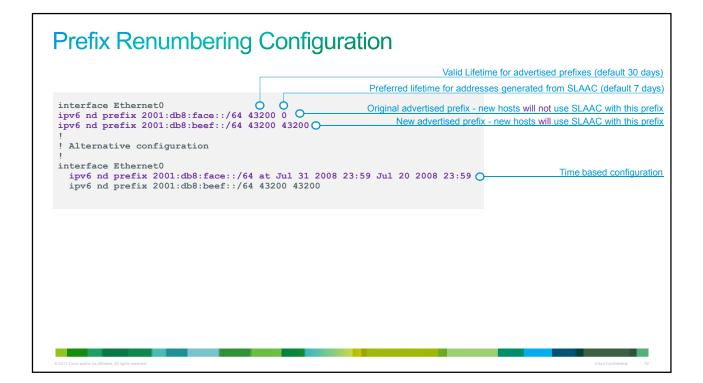


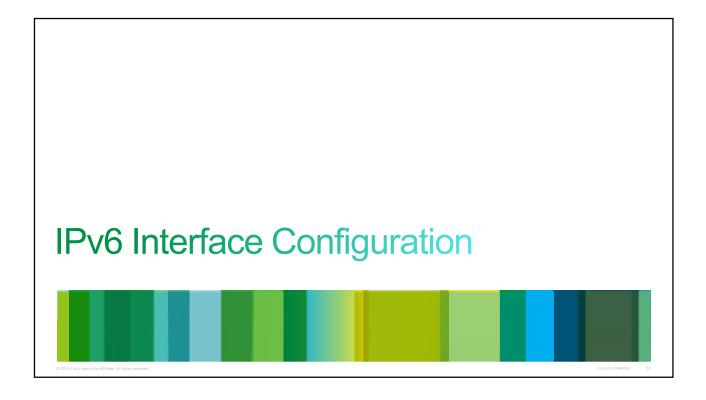


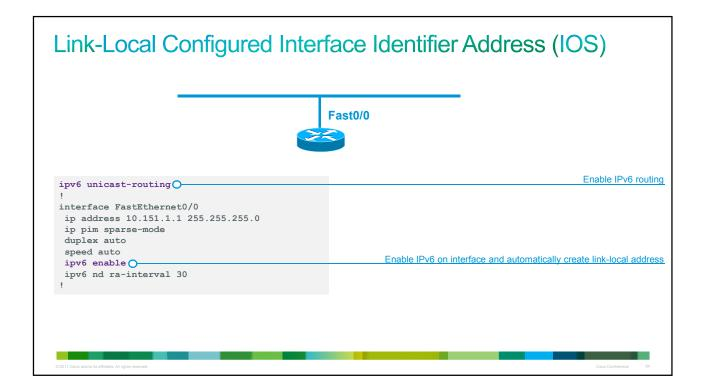


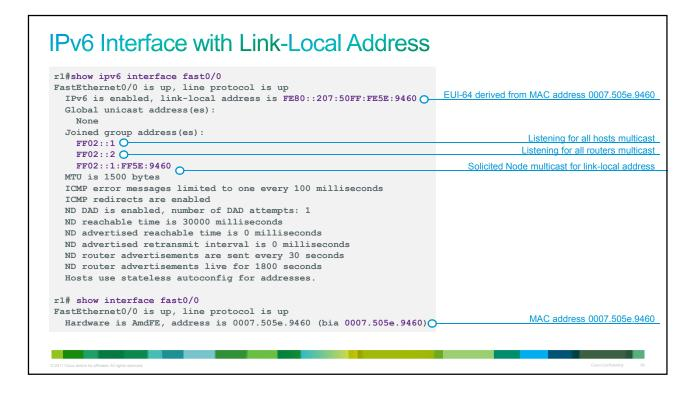


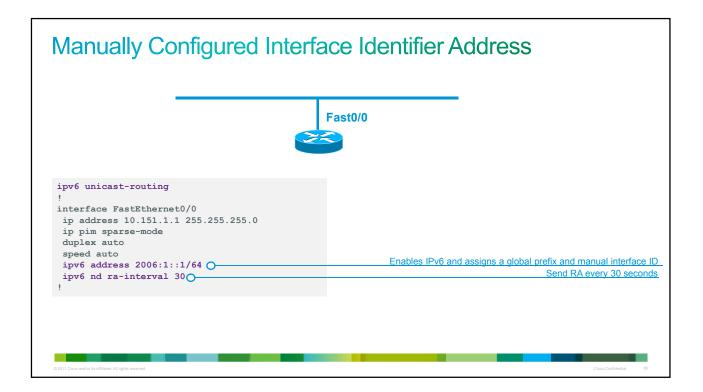


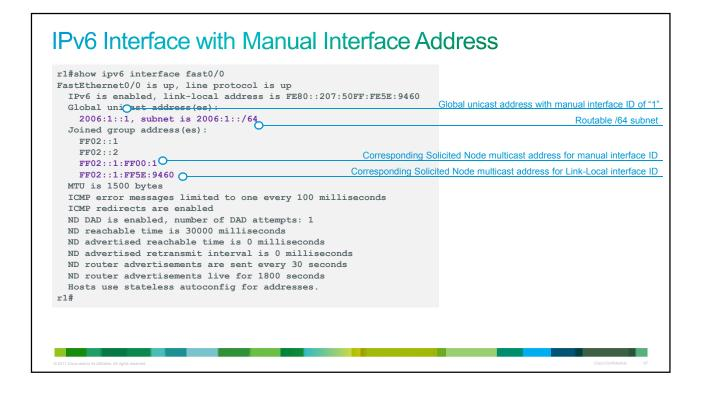


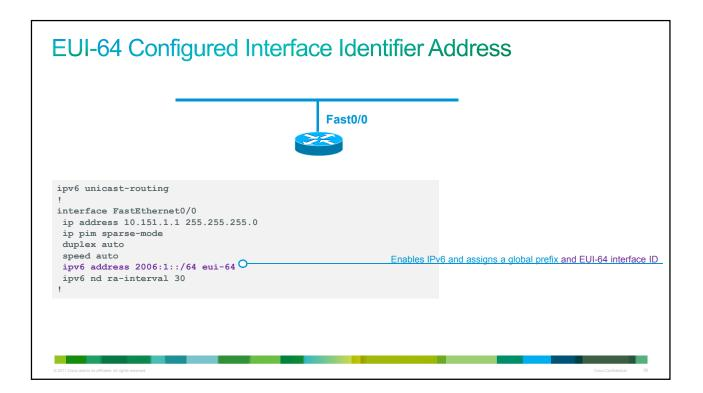


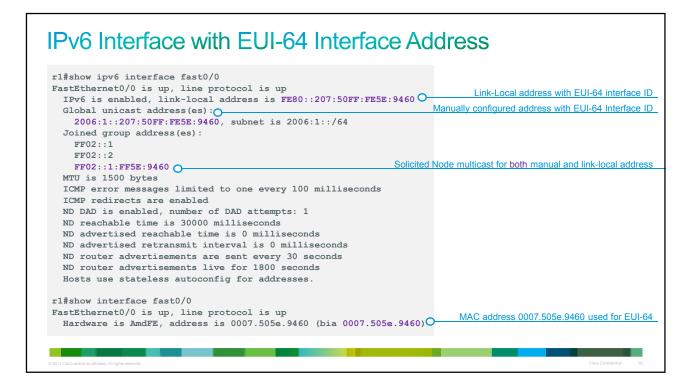








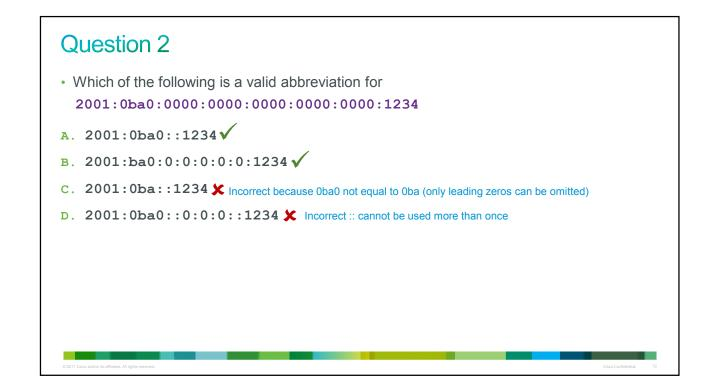






### © 2006, Cisco Systems, Inc. All rights reserved.





Question 3
<ul> <li>Which of the following is a valid EUI-64 address for an interface with the MAC address</li> <li>58:b0:35:fe:7e:4a</li> </ul>
A. 2001::5ab0:35ff:fefe:7e4a 🗸
B. 2001::58b0:35ff:fffe:7e4a 🗶 Incorrect FFFE should be inserted in the middle not FFFF
C. 2001::58b0:35ff:feff:7e4a 🗶 Incorrect FE in the MAC address should not be changed to FF
D. 2001::58b0:35ff:fefe:7e4a 🗶 Incorrect because bit 7 was not flipped in EUI-64 interface ID
0 2011 Ceco and/or its affiliates. Al lights reserved.

### Question 4

- Which well known multicast addresses are mandatory to have on an interface?
- A. Node-Local "All Nodes", Link-Local "All Nodes" and Link-Local "Solicited-Node" 🗴
- B. Link-Local "All Nodes" and Link-Local "Solicited Node"
- C. Link-Local "All Nodes" only 🗶
- D. Node-Local "All Nodes" only 🗶

